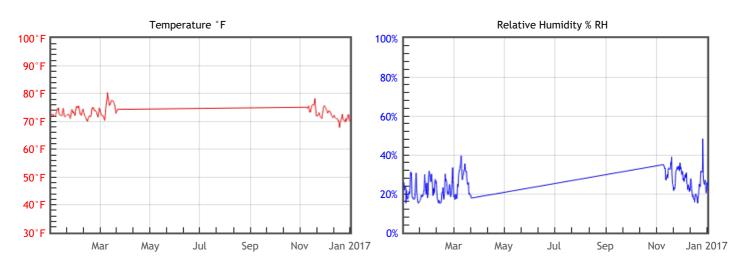
## Preservation Environment Evaluation

Type of Decay	Risks & Metrics	Evaluation & General Comments
Natural Aging Chemical decay of organic materials	OK TWPI = 61	Generally OK, but fast decaying organic materials such as acidic paper, color photographs and cellulosic plastics will be at elevated risk due to the cumulative effects of temperature and humidity
Mechanical Damage Physical damage to hygroscopic materials	<b>RISK</b> % DC = 0.88 % EMC min = 4.6 % EMC max = 7.8	Heightened risk of physical damage to any hygroscopic material, such as paintings, rare books, furniture, paper, leather, film, or color photos, due to extremely low or high levels of humidity, and / or excessive humidity fluctuation.
Mold Risk Mold growth in area or on collection objects	GOOD MRF = 0	Minimal risk of mold growth.
Metal Corrosion Corrosion of metal components or objects	OK % EMC max = 7.8	Generally OK, but archeological or salt-encrusted metals may corrode due to extended periods of moderately high levels of humidity.

#### Graphs



### Statistics

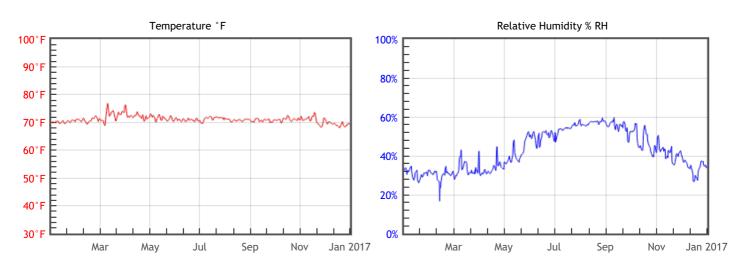
Temperature		Relative Humidity		Dew Point	
T°F Mean	73.3	%RH Mean	24	DP°F Mean	33.2
T°F Median	72.9	%RH Median	24	DP°F Median	34
T°F Stdev	2	%RH Stdev	7	DP°F Stdev	8.1
T°F Min	67.8	%RH Min	15	DP°F Min	19.4
T°F Max	80.4	%RH Max	48	DP°F Max	55.9

eClimateNotebook® - Image Permanence Institute - Rochester Institute of Technology - © 2017 Overview Report - Created: 2017-10-18

### **Preservation Environment Evaluation**

Type of Decay	Risks & Metrics	Evaluation & General Comments
Natural Aging Chemical decay of organic materials	ок ТWPI = 46	Generally OK, but fast decaying organic materials such as acidic paper, color photographs and cellulosic plastics will be at elevated risk due to the cumulative effects of temperature and humidity
Mechanical Damage Physical damage to hygroscopic materials	OK % DC = 1.2 % EMC min = 6.1 % EMC max = 10.4	Generally OK, but sensitive or fast responding hygroscopic materials such as paintings, rare books, vellum manuscripts or musical instruments will be at elevated risk of physical damage due to fluctuations of humidity.
Mold Risk Mold growth in area or on collection objects	GOOD MRF = 0	Minimal risk of mold growth.
Metal Corrosion Corrosion of metal components or objects	OK % EMC max = 10.4	Generally OK, but archeological or salt-encrusted metals may corrode due to extended periods of moderately high levels of humidity.

### Graphs



# Statistics

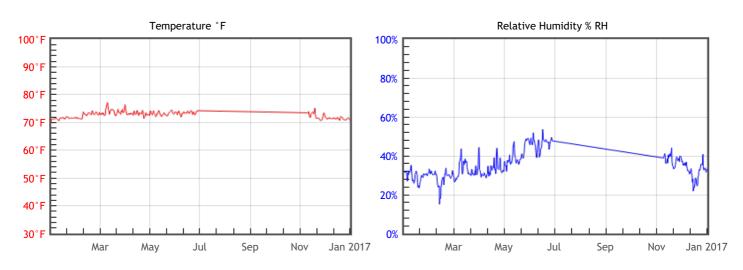
Temperature		Relative H	Relative Humidity		Dew Point	
T°F Mean	71	%RH Mean	39	DP°F Mean	43.9	
T°F Median	70.9	%RH Median	35	DP°F Median	42.1	
T°F Stdev	1.5	%RH Stdev	10	DP°F Stdev	6.6	
T°F Min	66.4	%RH Min	17	DP°F Min	21.7	
T°F Max	77.8	%RH Max	62	DP°F Max	57.8	

eClimateNotebook® - Image Permanence Institute - Rochester Institute of Technology - © 2017 Overview Report - Created: 2017-10-18

## Preservation Environment Evaluation

Type of Decay	Risks & Metrics	Evaluation & General Comments
Natural Aging Chemical decay of organic materials	ок Тพрі = 49	Generally OK, but fast decaying organic materials such as acidic paper, color photographs and cellulosic plastics will be at elevated risk due to the cumulative effects of temperature and humidity
Mechanical Damage Physical damage to hygroscopic materials	OK % DC = 0.77 % EMC min = 5.9 % EMC max = 8.7	Generally OK, but sensitive or fast responding hygroscopic materials such as paintings, rare books, vellum manuscripts or musical instruments will be at elevated risk of physical damage due to fluctuations of humidity.
Mold Risk Mold growth in area or on collection objects	GOOD MRF = 0	Minimal risk of mold growth.
Metal Corrosion Corrosion of metal components or objects	OK % EMC max = 8.7	Generally OK, but archeological or salt-encrusted metals may corrode due to extended periods of moderately high levels of humidity.

### Graphs



# Statistics

Temperature		Relative Humidity		Dew Point	
T°F Mean	72.4	%RH Mean	34	DP°F Mean	42.2
T°F Median	72.8	%RH Median	33	DP°F Median	41
T°F Stdev	1.5	%RH Stdev	6	DP°F Stdev	5.3
T°F Min	69.2	%RH Min	15	DP°F Min	21.9
T°F Max	77.4	%RH Max	54	DP°F Max	56.4

eClimateNotebook® - Image Permanence Institute - Rochester Institute of Technology - © 2017 Overview Report - Created: 2017-10-18